

UNIQA Insurance Group AG

3M23 Performance

May 26th, 2023 Andreas Brandstetter, CEO Kurt Svoboda, CFO/CRO



Agenda

1 Transition to IFRS 9/17

O2 Group Results

Executive Summary | Outlook

Appendix
Investment Portfolio | Shareholder Information

Transition to IFRS 9/17



Key messages

Effect on equity



Impact on equity mainly due to new balance sheet positions such as Contractual Service Margin and Risk Adjustment.

Limited impact of IFRS 17 on results in Property and Casualty segment



Property and Casualty insurance mostly measured applying PAA. Therefore, no major changes on results and presentation expected in this segment.

Measurement and accounting depending on type of contract



Different valuation models are applied in Life insurance. Contracts with direct profit participation features are treated applying VFA.

Increased transparency



Under IFRS 17, profitability of contracts in general and specifically of new business will be presented more transparently.

No impact on strategy



Application of IFRS 9/17 will not impact UNIQA's corporate strategy. As before, close alignment between regulatory and business views remains crucial.

No expected impact on dividend policy



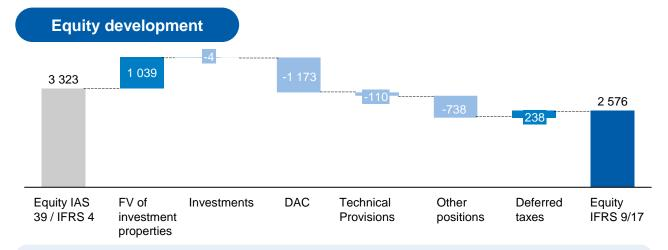
IFRS 9/17 will have no influence on UNIQA's strong solvency position under Solvency II. Dividend policy is not expected to be affected by IFRS 9/17.



Opening Balance at 01.01.2022

Assets		
Assets	31.12.2021	01.01.2022
In € mio	(IFRS 4/IAS 39)	(IFRS 17/IFRS 9)
Investments	21 785	22 761
Investments for fundlinked life insurance	5 154	5 213
Deferred tax assets	85	60
Miscellaneous Assets	2 470	2 264
Deferred acquisition costs and value of business in force (IFRS 4)	1 462	0
Reinsurers' share of technical provisions (IFRS 4)	592	0
Insurance contract assets (IFRS 17)	0	64
Reinsurance contract assets (IFRS 17)	0	237
Total assets	31 548	30 599

Liabilities	31.12.2021	01.01.2022
In € mio	(IFRS 4/IAS 39)	(IFRS 17/IFRS 9)
Equity (including non-controlling interests)	3 323	2 576
Technical provisions (IFRS 4)	19 174	0
Technical provisions for unit-linked and index-linked life insurance (IFRS 4)	5 029	0
Insurance contract liabilities (IFRS 17)	0	24 313
LRC	0	20 439
LRC - CSM	0	4 363
LRC - Risk Adjustment	0	216
LRC - PVCF	0	15 870
LRC - Loss component	0	1
LRC - Non-distinct policyholder loans	0	-11
LIC	0	3 874
Reinsurance contract liabilities (IFRS 17)	0	1
Reinsurance Deferred acquisition costs	7	0
Deferred tax liabilities	382	119
Miscellaneous Liabilities	3 633	3 590
Total equity and liabilities	31 548	30 599



- 1) Revaluation of investment properties in Life and Health segments in UNIQA Austria to Fair Value instead of Amortized Cost.
- 2) Derecognition of deferred acquisition costs (DAC) in IFRS 17 in comparison to IFRS 4. Under IFRS 17, acquisition costs are included in the technical provisions.
- 3) Decrease of other positions mainly driven by
 - derecognition of insurance receivables (included in technical provisions)
 - reinsurance share of UNIQA Insurance Group AG for the Life mathematical reserve (measured with PAA under IFRS 17).
- 4) Changes in deferred taxes result from valuation differences in tax relevant revaluations.

2

Group ResultsExecutive Summary





Gross written premiums ^(a) increased by 6.5% compared to 3M22



Strong P&C combined ratio (gross) of 88.7% (b)

Executive Summary 3M23



Average new investment yield improved to 4.4% (3.5% in 3M22)



Net investment income increased to EUR 124m (EUR -89m in 3M22)



Earnings before taxes of EUR 124m (EUR -55m in 3M22)



Profit after taxes and minorities of EUR 101m (EUR -81m in 3M22)

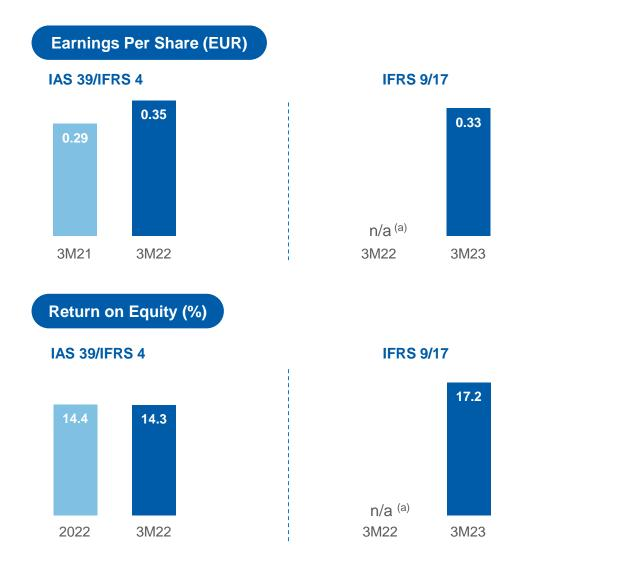


Significant improvement in operating performance

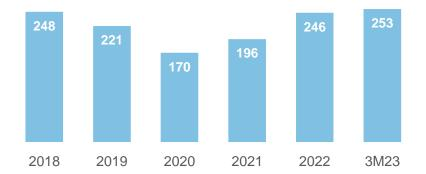
EURm	3M22 (indicative)	3M23	▲ %	
Gross Written Premium	1 859	1 980	6.5%	Robust growth in P&C and Health with lower than expected cancellations
P&L Highlights				
Net Insurance Service Result (a)	71	133	87.3%	Excellent technical profitability driven by favorable claims development in P&C. New Business CSM in Health
of that, CSM release	73	79	8.2%	higher than CSM release for the period. CSM release in Life higher than expected due to higher interest rates
Net Financial Result	-62	44	n/a	Investment result significantly higher in 3M23 due to
of that, net investment income	-89	124	n/a	 stable interest rates and stabilized exposure to RU and
Non-directly attributable costs	-40	-57	42.5%	UA bonds
Earnings before taxes	-55	124	n/a	Strong 3M23 result driven by both technical profitability and investment income
Profit after taxes and minorities	-81	101	n/a	
KPIs				
Total Costs (gross)	-424	-493	16.3%	 Continued discipline maintains costs within plan
New business margin (personal lines)	3.8%	4.4%	0.6pp	
Ø New investment yield ^(b)	3.5%	4.4%	0.9pp	



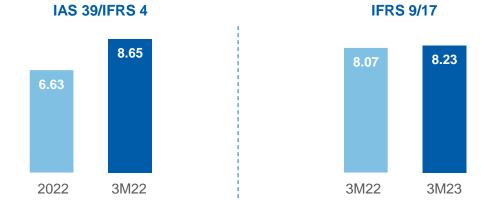
Key Financial Indicators



Regulatory Capital Position (%)

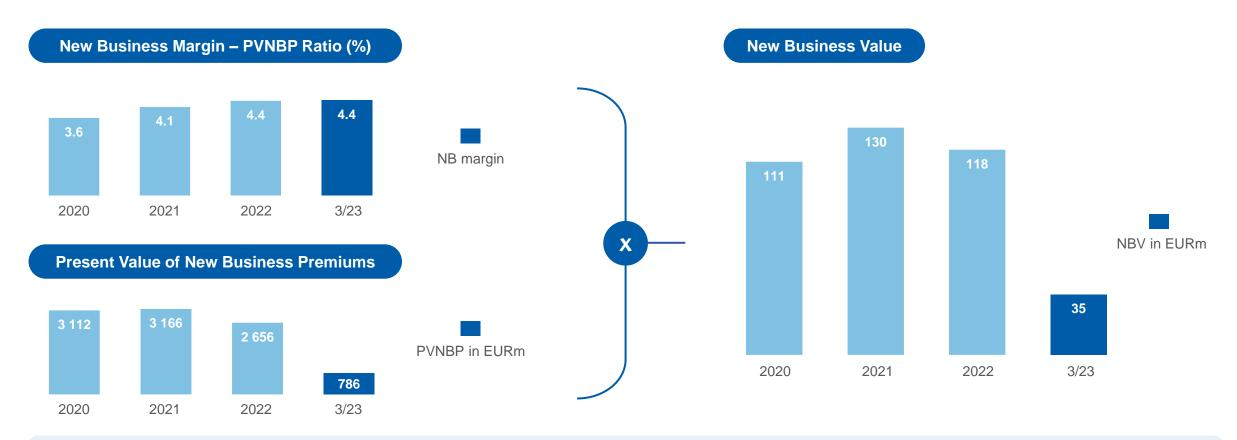


Book Value Per Share (EUR)





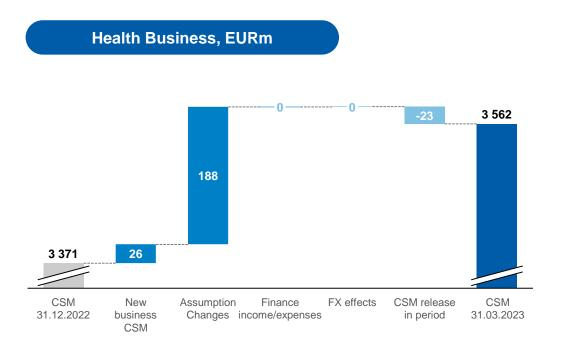
New business in the Group

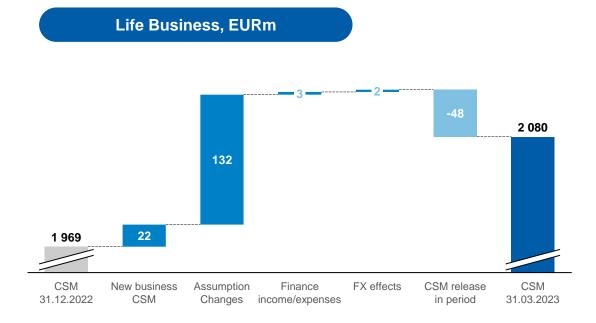


- 1) New business margin in 3M23 unchanged at 4.4% compared to FY22.
- 2) In Austria, the NBM slightly decreased to 4.2% in 3M23 (FY22: 4.4%) due to a decrease in the single-premium business in the first quarter of 2023.
- 3) NBM in CEE slightly higher compared to FY22 (4.6% in 3M23 vs 4.5% in FY22). The main drivers are higher sales volumes in Slovakia (pension funds as well as risk and traditional life insurance) and in the Czech Republic (life insurance).



CSM development in Health and Life





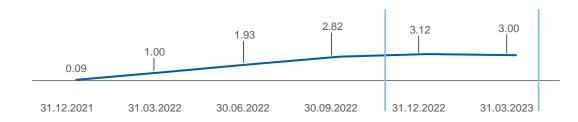
- 1) Health: new business CSM in line with expectations and higher than CSM release for the period, therefore sustainable. Positive assumption changes due to changed yield curve and higher than expected premium adjustments for inflation.
- 2) Life: new business comes primarily from Austria (EUR 5.4m), Poland (EUR 3.2m) and Slovakia (EUR 4.2m). Assumption changes mainly due to changed interest rates curve and changes in hidden reserves.



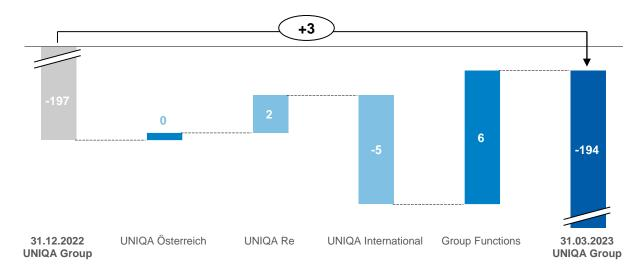
Detail Investment Portfolio

Other Comprehensive Income from Investments, EURm +229 -1 983 +279 -6 -44 -1 754 OCI Netto 2022-12-31 FVOCI Proci Proc

Yield on a 10Y AT Government Bond, %



Expected Credit Loss Development, EURm



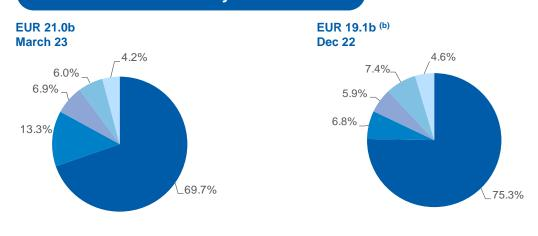
- 1) Net OCI increased by EUR 229m to EUR -1,754m in 3M23. Key driver is increase in market values in the fixed income FVOCI portfolio by EUR 279m (mainly government bonds).
- 2) Expected credit loss slightly decreased in 3M23 compared to FY 2022.



Investment Activity

Investment Income, EURm N/A 124 -89 3M22 3M23

Investment allocation by asset class (a)





Net investment income of EUR 124 significantly higher than in 3M22 (EUR -89m) due to stable interest rate environment, as well as stabilized exposure to RU and UA bonds



Ordinary income of EUR 135m in 3M23 benefiting from higher reinvestment yields



Net realized and unrealized losses of EUR -10m in 3M23 driven by equity funds and real estate (gains) and government/corporate bonds (losses)



Contribution from participation in STRABAG of EUR -17m in 3M23 in line with expectations (EUR -18m in 3M22)



Increase in asset portfolio mainly driven by transition to valuation at fair value of real estate in life and health portfolios per 3M23 (vs. amortised cost per FY22)

■Bonds ■ Real estate ■ Cash ■ Equities & Alternatives ■ Participations



Ukraine and Russia

	*	
Country overview per 31.12.2022, EURm	Ukraine	Russia
Premium Volume	86	57
Earnings before taxes	6	26
Market Share	8%	1%
IFRS Equity (b)	36	33
Active in market since	2006	2009
Customers (number)	1.6m	0.35m
Employees (FTEs)	833	104

		Total		
Bond Exposure Russia and Ukraine ^(a) , EURm	Amortized costs	Market value	A	
Bonds Home Country Bonds & Fonds ex home Country	323 67	298 67	-25 0	
Bonds TOTAL	390	365	-25	



Business operations in Ukraine ongoing



New business in Russia largely discontinued



UNIQA committed to staying long term in Ukraine



Help for Ukraine focused on employees & customer service



Decision on Russian business with JV partner RBI still open

22

Group ResultsOutlook 2023



Outlook 2023



Our outlook for 2023

- Planning uncertainty due to financial markets volatility and NAT Cat events remains
- Continued focus on UNIQA 3.0 strategy and improvements in core business



Dividends

• 2022: 55c per share proposal to AGM



3.1

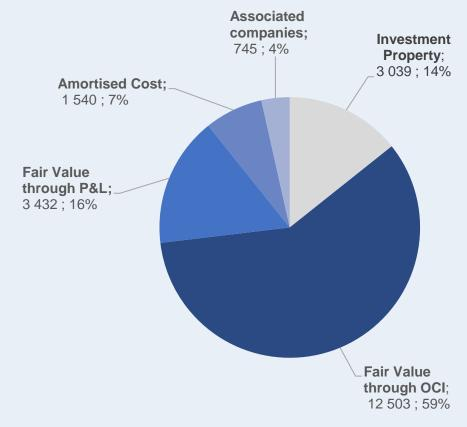
AppendixInvestment Portfolio



Investment Portfolio

Share of assets by valuation method (a)

EURm





Fair Value through OCI

- changes in fair value through OCI ("revaluation reserve")
- ordinary income (coupons and dividends) through P&L
- impairment ("Expected Credit Loss") through P&L
- includes mostly government and corporate bonds (12.328m) and selected equity instruments (EUR 176m; of that EUR 77m RBI)
- results recycling through P&L upon sale for bonds, no recycling for equities



Fair Value through P&L

- changes in fair value, as well as ordinary income, through P&L
- primarily fund certificates (EUR 2.768m), bonds (EUR 422m), UNIQA Ventures portfolio (EUR 121m)



Investment Property

- 2.273m at Fair Value through P&L in the Austrian life and health portfolios
- 766 million at Amortised Cost in the Austria P&C business, as well properties in other businesses units



Amortised Cost

- Bank Deposits; Loans
- impairment ("Expected Credit Loss") through P&L



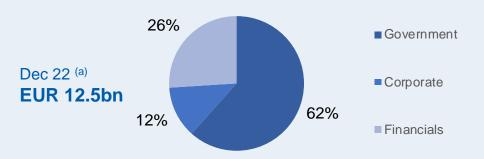
Associated Companies

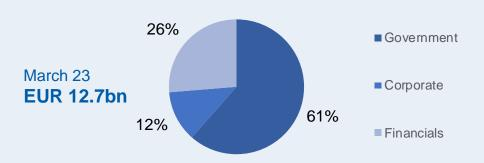
• At Equity (i.e. STRABAG)



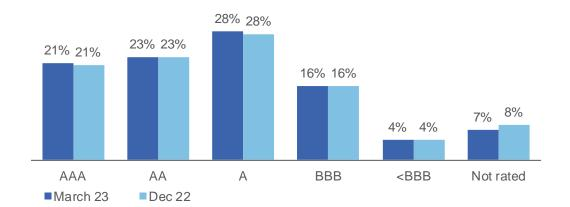
Fixed Income Portfolio

Overall composition

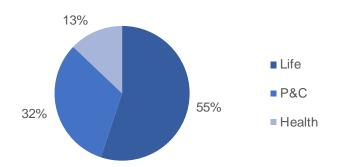




Rating distribution



By Segment





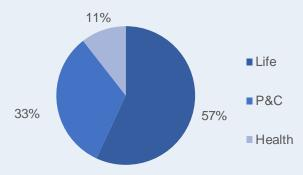
Fixed Income Portfolio

Government EUR 7.8b

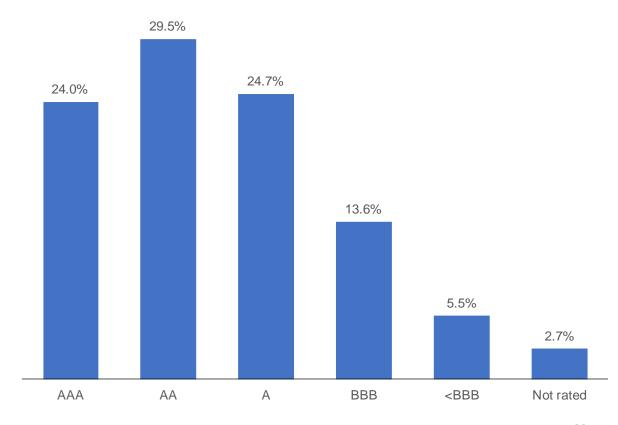
Geographical split



Segment split



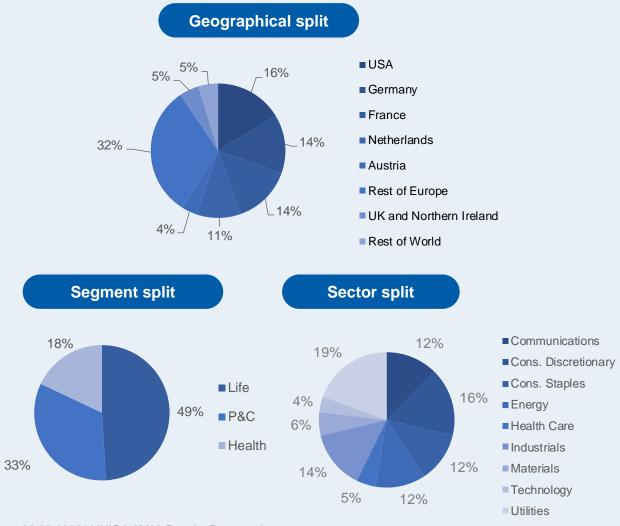
Rating distribution



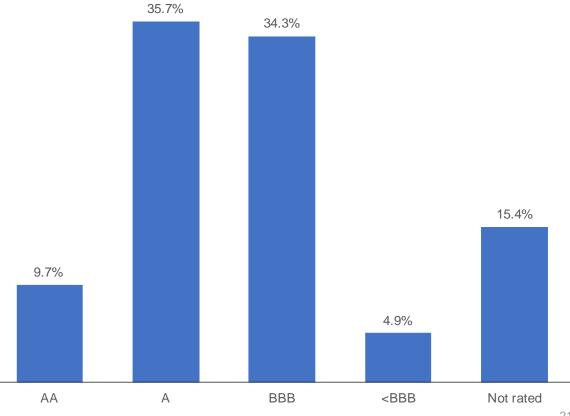
Q UNIQA

Fixed Income Portfolio

Corporate EUR 1.6bn



Rating distribution

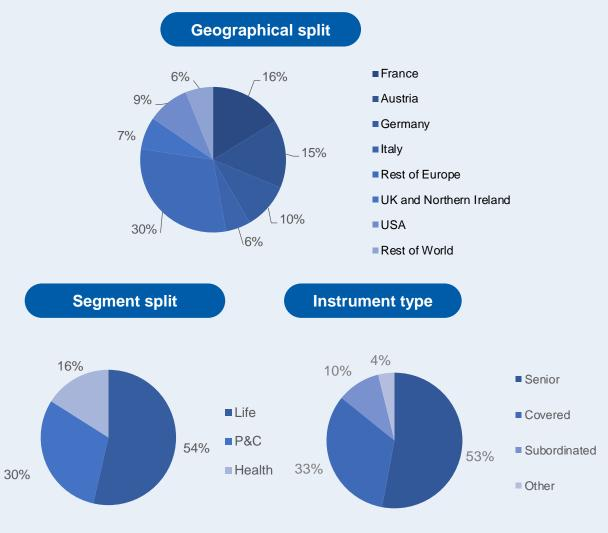


22

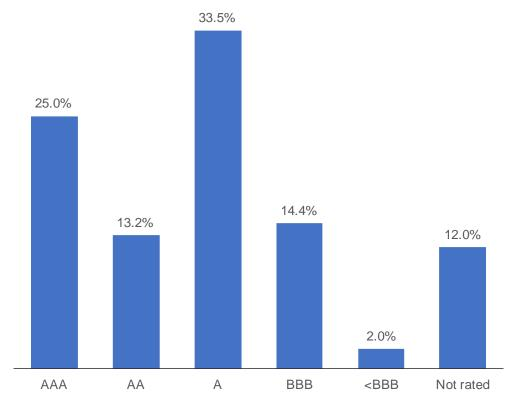


Fixed Income Portfolio

Financials EUR 3.3bn



Rating distribution



3.2

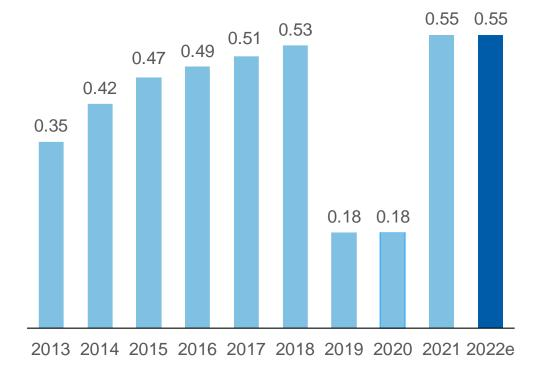
AppendixShareholder Information



Shareholder Information and Contacts

Dividend per share (EUR) / Pay out ratio (%)

38% 45% 44% 102% 91% 67% 32% 285% 54% 44%





General Information

UNIQA Insurance Group AG

Listed on the Vienna Stock Exchange since 1999

309m common shares

ISIN: AT0000821103

Bloomberg: UQA AV Reuters: UNIQ.VI Vienna Stock Exchange: UQA



Investor Relations

Stoyan Angelov, Tiana Majstorovic, Stefan Glinz

Untere Donaustrasse 21, 1029 Vienna Phone.: (+43) 1 21175-2028

E-mail: investor.relations@uniqa.at

Disclaimer

This Presentation is being provided for information purposes to selected recipients only and does not constitute or form part of, and should not be construed as an offer or invitation or recommendation to, purchase or sell or subscribe for, or any solicitation of any offer to purchase or subscribe for any securities in UNIQA Insurance Group AG, a stock Corporation organised under Austrian law (the "Company"), in any jurisdiction. Neither the Presentation, nor any part of it nor anything contained or referred to in it, nor the fact of its distribution, should form the basis of or be relied on, in connection with, or act as an inducement in relation to, a decision to purchase or subscribe for or enter into any contract or make any other commitment whatsoever in relation to any such securities.

The information contained in this Presentation has been provided by the Company and has not been verified independently. Unless otherwise stated, the Company is the source of information.

No reliance may be placed for any purpose whatsoever on the information or opinions contained in the Presentation or on its completeness, accuracy of fairness. No representation or warranty, express or implied, is made or given by or on behalf of the Company or any of its respective directors, officers, employees, agents or advisers as to the accuracy, completeness or fairness of the information or opinions contained in the Presentation and no responsibility or liability is accepted by any of them for any such information or opinions. In particular, no representation or warranty is given as to the achievement or reasonableness of, and no reliance should be placed on any projections, targets, estimates or forecasts contained in this Presentation and nothing in this Presentation is or should be relied on as a promise or representation as to the future.

This Presentation contains forward-looking statements based on the currently held beliefs and assumptions of the management of the Company, which are expressed in good faith and, in their opinion, reasonable. Forward-looking statements involve known and unknown risks, uncertainties and other factors, which may cause the actual results, financial condition, performance, or achievements of the Company, or industry results, to differ materially from the results, financial condition, performance or achievements expressed or implied by such forward-looking statements. Given these risks, uncertainties and other factors, recipients of this document are cautioned not to place undue reliance on these forward-looking statements.

All features in this Presentation are current at the time of publication but may be subject to change in the future. The Company disclaims any obligation to update or revise any statements, in particular forward-looking statements, to reflect future events or developments.

Statements contained in this Presentation regarding past events or performance should not be taken as a guarantee of future events or performance.

Prospective recipients should not treat the contents of this Presentation as advice relating to legal, taxation or investment matters, and are to make their own assessments concerning such matters and other consequences of a potential investment in the Company and its securities, including the merits of investing and related risks.

In receiving any information relating to the Company (whether in written or oral form), including information in this Presentation, you will be deemed to have represented and agreed for the benefit of the Company (i) that you will only use such information for the purposes of discussions with the Company, (ii) to hold such information in strict confidence and not to disclose it (or any discussions with the Company) to any person, except as may be required by law, regulation or court order, (iii) not to reproduce or distribute (in whole or in part, directly or indirectly) any such information, (iv) that you are permitted, in accordance with all applicable laws, to receive such information, and (v) that you are solely responsible for your own assessment of the market position of the Company and that you will conduct your own analysis and be solely responsible for forming your own view of the potential future performance of the Company's business.